#### SECURITIES AND EXCHANGE COMMISSION

Washington, D.C. 20549

#### FORM 6-K

REPORT OF FOREIGN PRIVATE ISSUER

Pursuant to Rule 13a-16 or 15d-16 of the Securities Exchange Act of 1934

For the month of January 2024

Commission File Number: 001-36349

#### MediWound Ltd.

(Translation of registrant's name into English)

42 Hayarkon Street

Yavne, 8122745 Israel (Address of principal executive offices)

Indicate by check mark whether the registrant files or will file annual reports under cover Form 20-F or Form 40-F.

Form 20-F 🗵 Form 40-F 🗆

Indicate by check mark if the registrant is submitting the Form 6-K in paper as permitted by Regulation S-T Rule 101(b)(1):

Indicate by check mark if the registrant is submitting the Form 6-K in paper as permitted by Regulation S-T Rule 101(b)(7):

#### CONTENTS

On January 8, 2024, MediWound Ltd. (the "Company") made a presentation at the J.P. Morgan 42<sup>nd</sup> Annual Healthcare Conference, highlighting its commercial product, its clinical products as well as certain estimates and projections as to expected future financial results and information. Materials used in conjunction with the presentation are available on the Company's website at <u>www.mediwound.com</u> and are furnished as Exhibit 99.1 to this Report of Foreign Private Issuer on Form 6-K (this "Form 6-K"). The contents of the foregoing website are not a part of this Form 6-K.

The information contained in the presentation is provided as of January 8, 2024, and the Company does not undertake any obligation to update the presentation in the future or to update forward-looking statements to reflect subsequent actual results. The furnishing of the materials related to the presentation is not an admission as to the materiality of any information contained in those materials.

The content of this report on Form 6-K (including the information contained in Exhibit 99.1), is hereby incorporated by reference into the Company's Registration Statements on Form S-8 filed with the SEC on April 28, 2014, March 24, 2016, March 19, 2018, March 25, 2019, February 25, 2020, May 15, 2021 August 9, 2022 and August 15, 2023 (Registration Nos. No. 333-195517, 333-210375, 333-223767, 333-230487, 333-236635, 333-255784, 333-266697 and 333-273997, respectively) and on Form F-3 filed with the SEC on May 25, 2022 and March 31, 2023 (Registration Nos. 333-265203 and 333-268297, respectively).

#### SIGNATURE

3

Pursuant to the requirements of the Securities Exchange Act of 1934, the registrant has duly caused this report to be signed on its behalf by the undersigned, thereunto duly authorized.

MEDIWOUND LTD.

Date: January 8, 2024

-----

By: <u>/s/ Hani Luxenburg</u> Name: Hani Luxenburg Title: Chief Financial Officer

The following exhibit is filed as part of this Form 6-K:

Exhibit Description			
	Exhibit [Variable]	Description	

99.1 Corporate Presentation of MediWound Ltd. dated January 2024.

EXHIBIT INDEX



# MediWound

Next-Generation Enzymatic Therapeutics for Non-Surgical Tissue Repair

January 2024 | Nasdaq: MDWD

#### **Cautionary Note Regarding Forward-Looking Statements**

This presentation contains "forward-looking statements" within the meaning of the Private Securities Litigation Reform Act and other securities laws, including but not limited to the statements related to the commercial potential of our products and product candidates, the anticipated development progress of our products and product candidates, and our expected cash runaway. In some cases, you can identify forward-looking statements by terminology such as "believe," "may," "estimate," "continue," "anticipate," "intend," "should," "plan," "expect," "predict," "potential," or the negative of these terms or other similar expressions. Forward-looking statements are not historical facts, and are based upon management's current expectations, beliefs and projections, will be achieved, and actual results may differ materially from what is expressed in or indicated by the forward-looking statements. Important factors that could cause such differences include, but are not limited to the uncertain, lengthy and expensive nature of the product development process; market acceptance of our products and product candidates; the timing and conduct of our studies of our product candidates; our ability to obtain marketing approval of our products and product candidates in the U.S. or other markets; our expectations regarding future growth, including our ability to develop new products; risks related to our contracts with BARDA, our ability to maintain adequate protection of Form 20-F for the year ended December 31, 2022, filed with the Securities and Exchange Commission ("SEC") on March 16, 2023, and other filings with the Sec forward-looking statements to reflect a change in their respective views or events or circumstances that occur after the date of this release except as required by law

Certain studies and data presented herein have been conducted for us by other entities as indicated where relevant. Intellectual property, including patents, copyrights or trade secret displayed in this presentation, whether registered or unregistered, are the intellectual property rights of MediWound. MediWound's name and logo and other MediWound product names, slogans and logos referenced in this presentation are trademarks of MediWound Ltd. and/or its subsidiaries, registered in the U.S.A., EU member states and Israel.

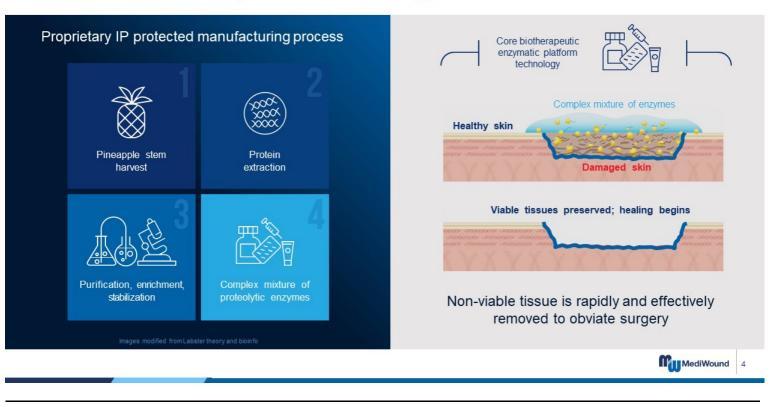
NexoBrid development has been supported in whole or in part with federal funds from the U.S. Department of Health and Human Services (HHS); Administration for Strategic Preparedness and Response (ASPR); Biomedical Advanced Research and Development Authority (BARDA), part of the Administration for Strategic Preparedness and Response within the U.S. Department of Health and Human Services, under contract HHSO100201500035C. This contract provided funding and technical support for the pivotal U.S. Phase 3 clinical study (DETECT), the randomized, controlled pivotal clinical trial for use in the pediatric population (CIDS), the marketing approval registration process for NexoBrid as well as its procurement and availability under the expanded access treatment protocol (NEXT) in the U.S. Additional projects for evaluation of NexoBrid funded under the BARDA contract include establishment of a pre-emergency use data package and development of the health economic model to evaluate the cost savings impact to enable market adoption in the United States.

We maintain our books and records in U.S. dollars and report under IFRS. Our revenue expectations for the fourth quarter and full-year ended 2023, as well as our estimates concerning cash as of December 31,2023 are preliminary, unaudited and are subject to change based on the completion of ongoing internal control, review, and audit procedures. As a result, these amounts may differ materially from the amounts that will be reflected in the Company's consolidated financial statements for the year ended December 31, 2023. Accordingly, you should not place undue reliance on this preliminary estimate.

### **Company Highlights**



### Core Platform Enzymatic Technology

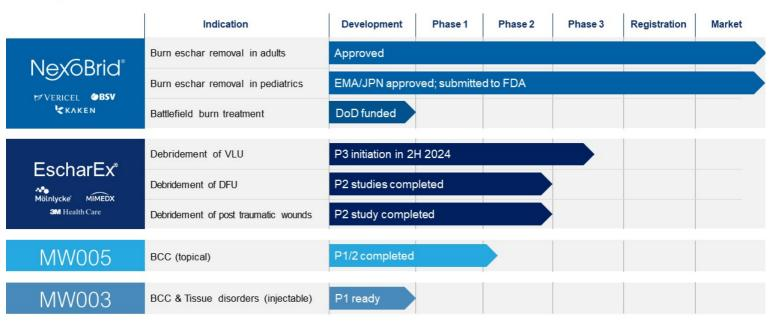


### Multi-billion Dollar Portfolio



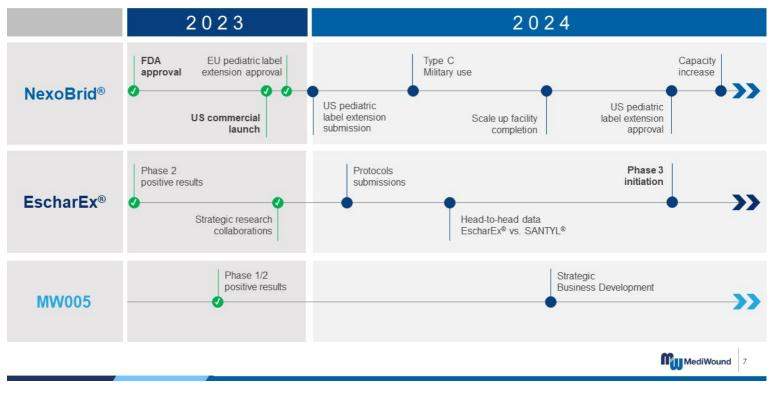
<sup>3</sup> TAM - targeted addressable market; Oliver Wyman market research

### Pipeline



BCC=basal cell carcinoma; DFU=diabetic foot ulcers; DoD=U.S. Department of Defense; VLU=venous leg ulcers

### Value Creating Milestones



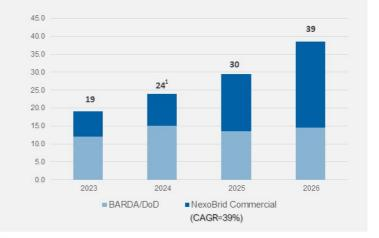
### **Financial Highlights**



### NexoBrid® Growth Supported by Manufacturing Facility Scale Up

Full manufacturing capacity in 2025

NexoBrid forecast revenues (\$M)



#### Global demand exceeds current manufacturing capacity 3-fold

NexoBrid Includes binding order received from Vericel for the full year of 2024

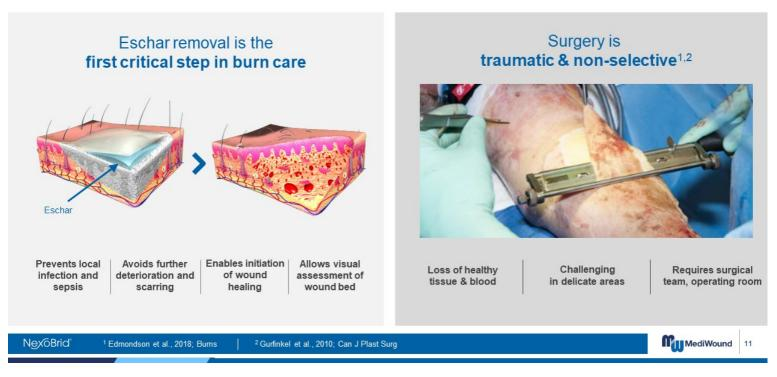


Early, effective and selective non-surgical eschar removal for severe burns

Validated & commercialized

Approved in the U.S., EU, JP, IN; 14,000 patients treated globally to date

## Emerging SOC for Effective & Selective Eschar Removal that Preserves Viable Tissue



## NexoBrid®



Indicated for eschar removal of deep partial-thickness and/or full-thickness thermal burns

#### **Disruptive Bioactive Therapy for Burn Care**

Significantly reduces need for surgery & improves patient outcomes



Effectively removes eschar within 4 hours without harming viable tissue or blood loss

Allows for early visual assessment of the wound

Commercially available in US (Vericel), Japan (Kaken), India (BSV) and Europe

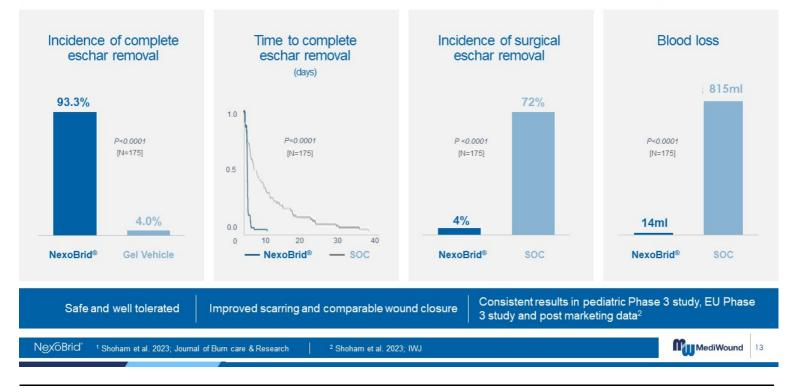


Easy-to-use, topical application at patient's bedside

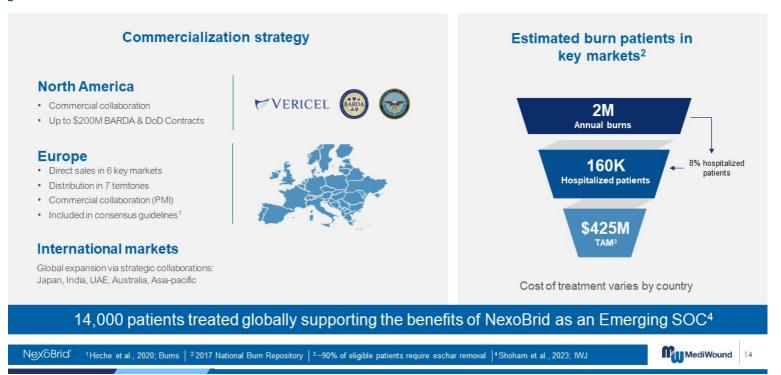
MediWound 12

NexoBrid

### NexoBrid<sup>®</sup> - Phase 3 Studies Demonstrate Superiority<sup>1</sup>



### NexoBrid® - Market & Commercialization





Next-Generation Enzymatic Debridement for Wound Care

Superior to SOC -Sets a new bar for efficacy Targets **\$2B market** opportunity

De-risked: Based on a validated technology

### Chronic Wound Debridement Approaches are Abundant but Sub-Optimal



Modalities by Wound Type (U.S.)<sup>1</sup>

1%

6%

28%

DFU

29%

Legend

■ Non-sharp Combo

■ Sharp + Autolytic

Non-sharp Combo

(with Enzymatic)

Sharp + Enzymatic

MediWound 16

Enzymatic Only

Sharp Only

Autolytic Only

(without Enzymatic)

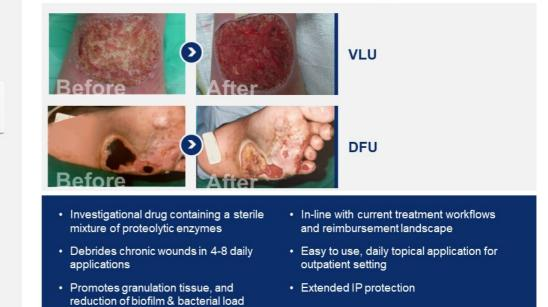
Other

## EscharEx®



Targeted for rapid debridement and granulation tissue formation in chronic & hard-to-heal wounds

#### Next-Generation Enzymatic Debridement -Wound Bed Preparation<sup>1</sup> within Days



EscharEx\* 1Wound bed preparation (WBP) = complete debridement + complete granulation

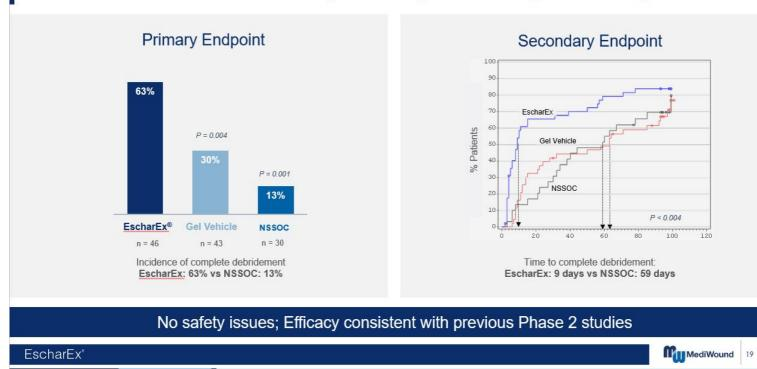
### EscharEx® is Well-Positioned to Become Market Leader



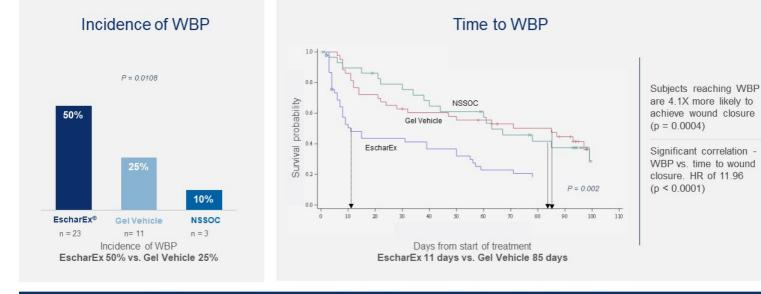
#### Data from a head-to-head study anticipated in 1H 2024

<sup>1</sup> OW Primary Research <sup>6</sup> Based on the data to date <sup>2</sup> Lantis JC and Gordon I., 2017; Wounds <sup>3</sup> Patry et al., 2017 <sup>4</sup> Snyder et al., 2023; Wounds <sup>5</sup> SOC in the Phase 2 trial included SANTYL<sup>®</sup> 7 SANTYL<sup>®</sup> PI

### EscharEx® Phase 2 Study – Endpoints Significantly Met



### EscharEx® Phase 2 Study – Rapid Wound Bed Preparation



#### Faster wound bed preparation → Increased probability of wound closure



### EscharEx® Phase 2 Pharmacology Results: Fast, Safe, Effective<sup>1</sup>



#### Beyond traditional debridement: reduction in wound size, biofilm and bacterial burden

EscharEX<sup>\*</sup> <sup>1</sup>Snyder et al., 2023; Wounds Journal

### EscharEx® Phase 3 Study in VLU Patients



#### STUDY OBJECTIVES

To assess safety and efficacy of EscharEx compared to placebo in VLUs



A global (USA, EU, ROW)<sup>1</sup>, randomized, double blind, adaptive design study in patients with VLUs

Two arms: EscharEx vs. placebo, 1:1 ratio

Sample size: 216 VLU patients

Treatment: up to 8 applications of 24 hours each

Total course: 12 weeks Post Treatment Follow-Up: 3 months (to monitor wound recurrence)

Pre-defined interim assessment: after 67% of patients completed the initial 12-week period

#### ENDPOINTS

#### **Co-primary:**

 $oldsymbol{O}$ 

Incidence of complete debridement Incidence of complete wound closure

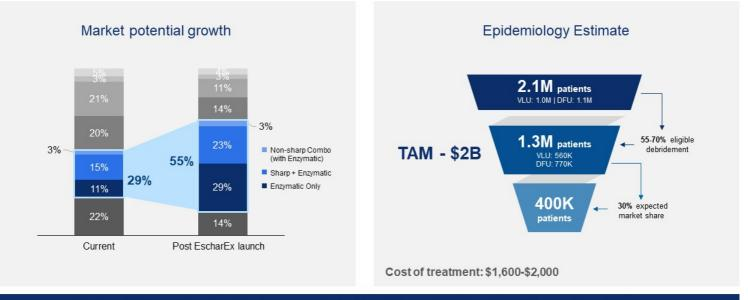
Secondary: Incidence of 100% granulation tissue Time to complete debridement Time to complete wound closure Change in wound area

#### Safety:

Safety & tolerability | ECG | Change in pain | Wound infection rates | Immunogenicity

EscharEx<sup>®</sup> <sup>1</sup>R&D collaborations with 3M, Mölnlycke and MIMEDX

### EscharEx<sup>®</sup> U.S. Market Opportunity<sup>1</sup>



#### EscharEx® anticipated to draw market share from all other debridement modalities

EscharEx*	<sup>1</sup> OW Primary Research	MediWound	23

### An Established Market With Strong Pricing Capability<sup>1</sup>



#### TARGET AUDIENCE

#### Site of care:

- Hospital-based outpatient department
- Wound care clinics
- Skilled nursing facilities
- Home care

#### Key clinicians:

- Vascular specialists
- Plastic surgeons
- Podiatrists
- · Primary care physicians

Ś	REIMBURSEMENT CODE

- Existing reimbursement codes for enzymatic debridement
- Hospital Outpatient Prospective
  Payment System (OPPS) code 97602:

"Removal of devitalized tissue from wound(s), non-selective debridement, without anesthesia (e.g., wet-to-moist dressings, enzymatic abrasion), including topical applications(s), wound assessment, and instruction(s) for ongoing care, per session."

- - Current enzymatic debridement average cost of treatment estimated at \$1,600-\$2,000
  - Pricing to reflect cost saving

#### EscharEx<sup>®</sup> 10W Primary Research



Novel biotherapy for Non-Melanoma Skin Cancer

Effective and safe topical application

BCC is the most frequently diagnosed skin cancer in the U.S.

# MW005



## Novel Biotherapy for Non-Melanoma Skin Cancer



#### The Market

- 4.3M of BCC cases diagnosed in the US annually
- Surgery is the SOC; topical products have high AEs & recurrence rates
- SOC requires a 6-weeks treatment

#### MW005

- Investigational drug containing a sterile mixture of proteolytic enzymes
- Easy to use, high potency, 5-7 topical applications

MediWound 26

 US Phase 1/2 study, demonstrated efficacy, safety and tolerability

MW005

### Phase 1/2 Studies

Study	Subject	Applications	Clinical Assessment	No Recurrence Period
Phase 1/2 (POC) <sup>1</sup>	<b>N = 7</b> 4 superficial 2 nodular 1 morpheaform	5-6	7/7 cleared (100%)	>36 months
Phase 1/2 (U.S.)	N = 15 5 superficial 10 nodular	7	11/15 cleared (73%)	NA
Phase 2 (IIT)	<b>N = 1</b> 1 nodular	7	1/1 cleared (100%)	> 6 months

MW005 is safe and well-tolerated; complete clinical clearance of target lesions within 2 weeks (vs. 6+ weeks for standard BCC topicals)

MW005 <sup>1</sup>Rosenberg et al 2021; The Open Dermatology Journal 15-39

### Leadership Team



### Strategic Timeline

